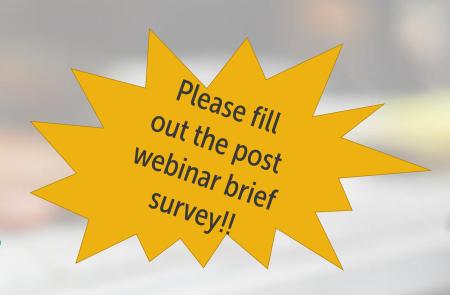




Webinar Reminders

- 1. Everyone is muted.
 - Press *6 to mute yourself and *7 to unmute.
- 2. Remember to chat in questions!

3. Webinar is being recorded, and will be posted on CCI's website & sent to everyone that registered.





Agenda

- RBC data reporting: Context & rationale
- RBC data reporting: Operationalizing & next steps
- Lessons from the field: **Bayview Community Health** Center





Context: Evaluation goals

Assess impact of the initiative Provide real-time feedback to inform technical assistance & program support **Identify lessons learned** to ensure better care & support for kids and families experiencing trauma

Context: RBC Evaluation Plan (updated Dec 2018)

		Q3 2018	Q4 2018	Q1 2019	Q2 2019	Q3 2019	Q4 2019	Q1 2020	Q2 2020
<u>*=</u>	RBC org assessment (baseline & follow-up)	*							*
	T2 training evaluations	*	*	*					
	Phone interviews	*		7		7			*
F	Coaching calls (all teams in Q1. as needed after)			*	7		7		
	RBC data reporting			7	7	7	7	7	
	Participant survey				*				*
	Convening & webinar surveys, observation	*	*	*	*	*	*	*	*
	Reflective conversations with RBC staff & faculty	*	*	*	*	*	*	*	*

Common measurement rationale

Desire for consistent measurement approach to tell a more cohesive story



Assessment results: teams early in their efforts to collect data related to trauma & resilience



Small number of common metrics allows for focus for teams and support/coaching & provides opportunities for peer learning

Common measurement: screening and referral

Aligns with several elements of the PICC framework: assess, address, coordinate

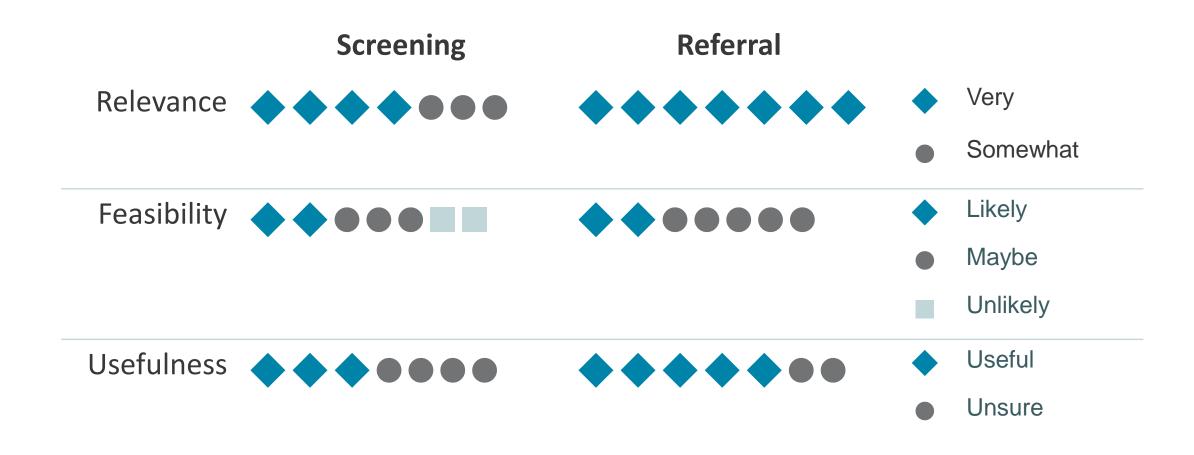


Aligns with the work/focus of most teams (i.e., identifying patients who have experienced trauma & connecting them to services)



Desire for evaluation to be able to capture impact on patients (as well as on organizational culture)

Potential common metrics: screening & referral



Customizing common measurement

Guiding principles

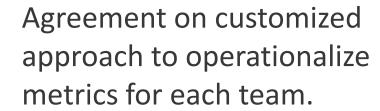
- Move forward with common measures across the program
- Allow for customization to increase relevance, usefulness & feasibility
- Build incrementally on where teams are starting
- Leverage & align with existing program resources (especially coaching)
- Provide additional evaluation support to teams

Customizing common measurement

Guiding principles

- Move forward with common measures across the program
- Allow for customization to increase relevance, usefulness & feasibility
- Build incrementally on where teams are starting
- Leverage & align with existing program resources (especially coaching)
- Provide additional evaluation support to teams

Decisions

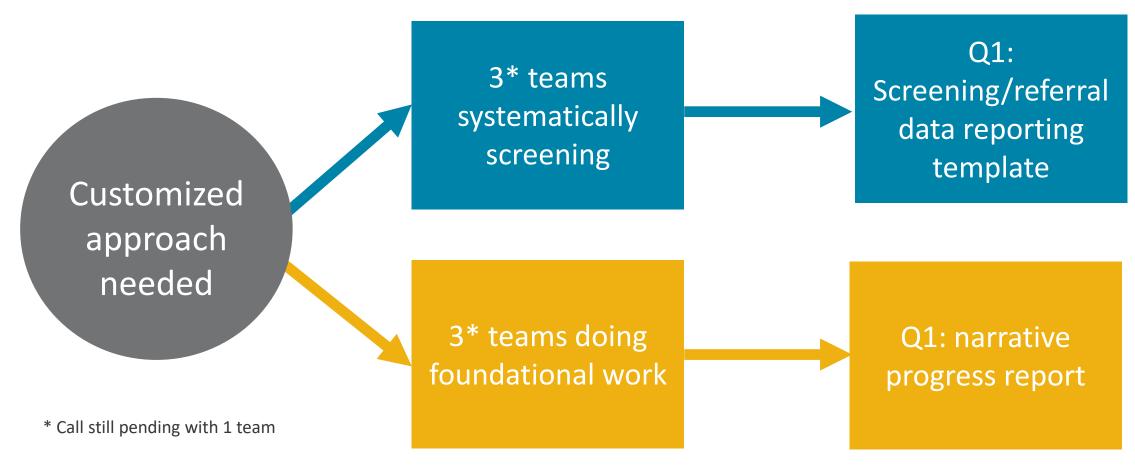


Rescoped the evaluation to allow for increased customization & additional check-ins with teams



Interview reflections – January 2019

Goal: develop a plan to get to cross-cutting metrics related to screening and referral



Next steps for initial reporting

By **Feb 15**: Draft reporting template sent to teams for review





Feb 28: Reporting templates finalized

Apr 15: Q1 data report due to CCHE

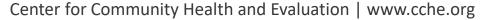




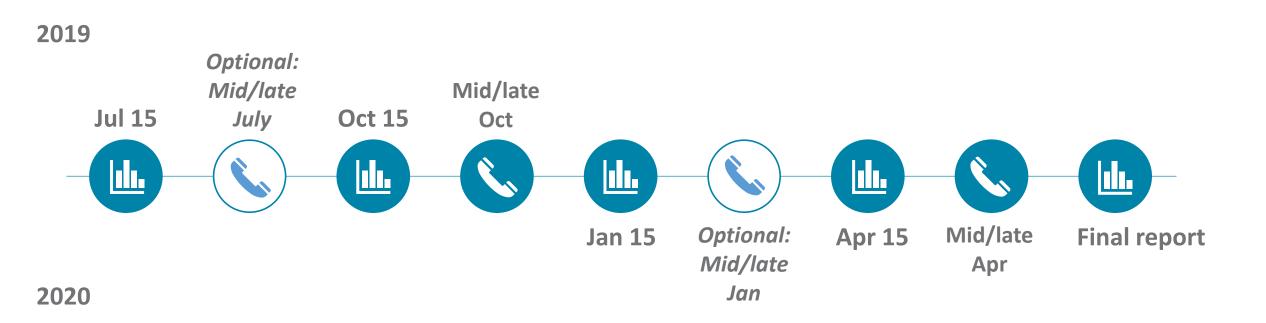
May 31: Revisions made to reporting template (as needed)



Mid/late Apr: Data & progress check-in calls with CCHE (phone interview)



Timeline for ongoing reporting





Data reports



Phone interview/check-in call

Other areas of interest for evaluation



Questions?

For questions contact:

Lisa Schafer
Senior Research Associate,
CCHE
lisa.m.schafer@kp.org

Maggie Jones
Director, CCHE
maggie.e.jones@kp.org

Monika Sanchez
Research Associate, CCHE
monika.a.sanchez@kp.org







Upcoming RBC Events

Mark your calendars for these events! Registration coming soon.

- Mar 18: The Children's Clinic Site Visit
- 2. May 14: In-Person Convening #3
- 3. Jun 13: Montefiore Site Visit